

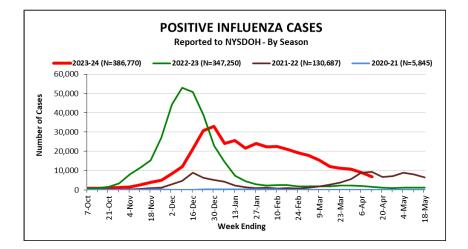
The New York State Department of Health (NYSDOH) collects, compiles, and analyzes information on influenza activity year-round in New York State (NYS) and produces this weekly report during the influenza season (October through the following May).<sup>1</sup>

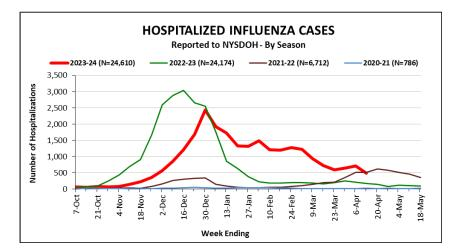
#### During the week ending April 13, 2024

- Influenza activity was categorized as geographically widespread<sup>2</sup>. This is the 21<sup>st</sup> consecutive week of widespread activity reported this season.
- Laboratories tested 26,856 specimens for influenza, of which 6,808 (25%)<sup>3</sup> were positive, a 25% decrease in positive cases compared with the previous week.
- The number of patients hospitalized with laboratory-confirmed influenza was 488, a 31% decrease in hospitalized cases compared with the previous week.
- Of the 3,393 specimens submitted to WHO/NREVSS laboratories, 339 (10%) were positive. 161 were positive for influenza A and 178 for influenza B.
- The percent of patient visits for influenza-like illness (ILI<sup>4</sup>) from ILINet providers was 1.47%, below the regional baseline of 4.20%.
- There were 10 outbreaks reported in hospitals and 8 outbreaks reported in nursing homes. Season to date, a total of 833 outbreaks have been reported from hospitals and nursing homes in NYS.
- There was one influenza-associated pediatric death reported this week. There have been 17 influenza-associated pediatric deaths reported this season.

# Laboratory-confirmed Influenza Reports and Influenza Hospitalizations (including NYC)

Clinical laboratories report weekly the number of lab-confirmed test results. Hospitals report weekly the number of hospitalized patients with laboratoryconfirmed influenza. County, regional, age group, and multi-season comparison graphs are available on the NYS Flu Tracker dashboard at <u>https://nyshc.health.ny.gov/web/nyapd/new-york-state-flu-tracker</u>.





<sup>&</sup>lt;sup>1</sup> Information about influenza monitoring in New York City (NYC) is available from the NYC Department of Health and Mental Hygiene website at: <u>http://www.nyc.gov/html/doh/</u>. National influenza surveillance data is available on CDC's FluView website at <u>http://www.cdc.gov/flu/weekly/</u>.

<sup>&</sup>lt;sup>2</sup> No Activity: No laboratory-confirmed cases of influenza reported to the NYSDOH. Sporadic: Small numbers of lab-confirmed cases of influenza reported.

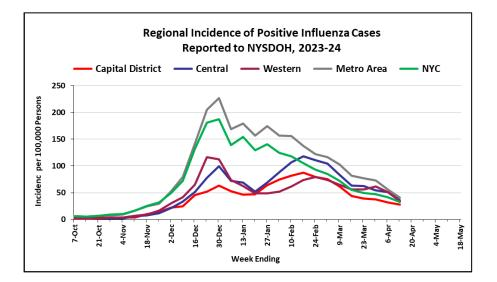
Local: Increased or sustained numbers of lab-confirmed cases of influenza reported in a single region of New York State; sporadic in rest of state. Regional: Increased or sustained numbers of lab-confirmed cases of influenza reported in at least two regions but in fewer than 31 of 62 counties. Widespread: Increased or sustained numbers of lab-confirmed cases of influenza reported is greater than 31 of the 62 counties. Increased or sustained numbers of lab-confirmed cases of influenza reported is greater than 31 of the 62 counties. Increased or sustained is defined as 8 or more cases of laboratory-confirmed influenza per 100,000 population.

<sup>&</sup>lt;sup>3</sup> There is no systemic reporting of negative influenza lab results to the NYSDOH, which may result in an elevated percent positivity.

<sup>&</sup>lt;sup>4</sup> ILI = influenza-like illness, defined as temperature 100° F with cough and/or sore throat in the absence of a known cause other than influenza.

### **Regional Incidence for Lab-confirmed Cases and Hospitalizations**

Regional incidence rates are calculated for both lab-confirmed cases and hospitalizations.

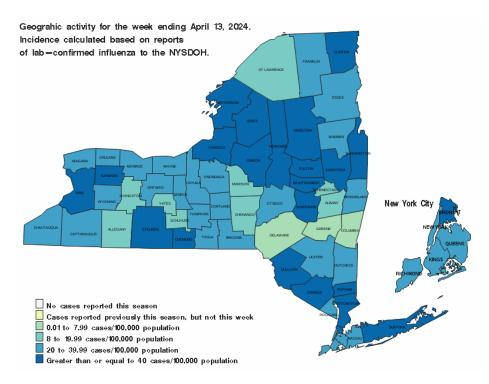


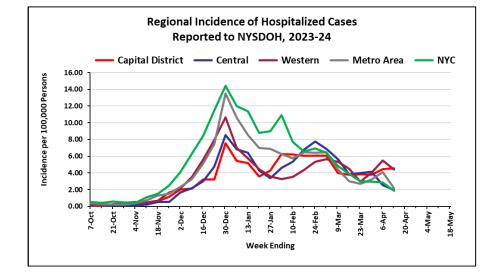
### **Geographic Activity and Incidence Rate**

Laboratories that perform testing on NYS residents report all positive influenza test results to NYSDOH. County and regional incidence rates are calculated statewide to determine geographic activity.

- 62 counties reported influenza cases this week.
- Incidence ranged from 2.28-137.47 cases/100,000 population.

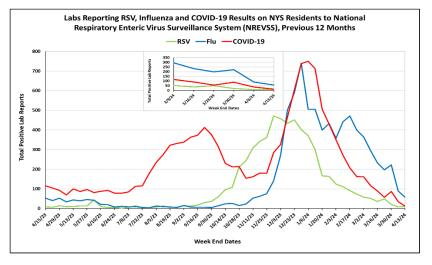
NYS Geographic Activity Level This Season			
Total Weeks	<b>Total Weeks</b>	Total Weeks	Total Weeks
at Sporadic	at Local	at Regional	at Widespread
5	0	2	21





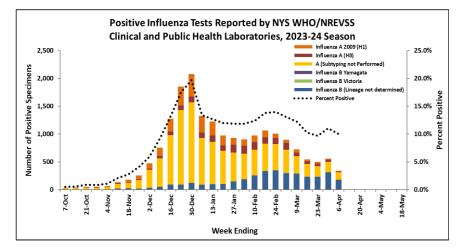
# National Respiratory & Enteric Virus Surveillance System (NREVSS)

NREVSS surveillance consists of a subset of clinical and public health laboratories in NYS that voluntarily report weekly aggregate data to the CDC for multiple pathogens including influenza, COVID-19, and RSV.



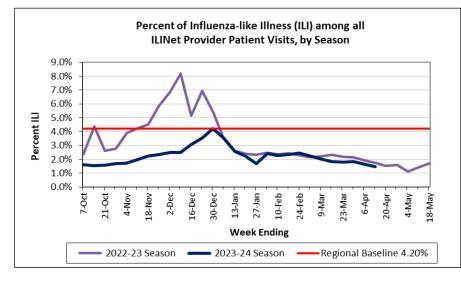
# World Health Organization (WHO) and National Respiratory & Enteric Virus Surveillance System (NREVSS)

The WHO and NREVSS surveillance system consists of a subset of clinical and public health collaborating laboratories that report aggregate data for influenza-positive specimens by type/subtype to CDC.



# **Outpatient Influenza-like Illness Surveillance Network (ILINet)**

The ILINet Program consists of healthcare providers in NYS (excluding NYC) that voluntarily report aggregate data for the total number of visits and the total number of visits of ILI in an outpatient setting.



### Healthcare-associated Influenza Activity (including NYC)

NYS Hospitals and nursing homes statewide report outbreaks of influenza to NYSDOH. For additional information about the influenza mask regulation and the status of the Commissioner's declaration, please visit www.health.ny.gov/FluMaskReg.

**Central Region** Number of Outbreaks\* **Capital Region** Metro Region Western Region Statewide (Total) ab-confirmed Influenza (any type) HOSE NH Total HOSF NH Tota HOSE NH Tota HOSE NH Tota HOSF NH Total Week-to-Date 3 1 4 0 2 2 2 9 0 3 10 8 18 7 3 04/07/2024 - 04/13/2024 Season-to-Date 27 31 58 54 304 260 564 28 131 385 26 80 103 448 833 10/01/2023 - 04/13/2024

Hosp - Article 28 Hospitals

NH - Article 28 Nursing Homes

\*Outbreaks are reported based on the onset date of symptoms in the first case